
Free Travel Guide STEAL MY ITINERARY THINGS TO DO IN COTE D'IVOIRE

DOWNLOAD YOUR FREE GUIDE



DOWNLOAD YOUR EBOOK

Hello Alarinkaz,

My name is Omotoke Fatoki and I am a travel expert/blogger is Nigeria. I document beautiful destinations and share stories across West Africa.

I recently just concluded a 3 weeks trips in Cote D'Ivoire, West Africa and I'm glad to share this itinerary with you to help better plan yours. I had little information when planning for my trip and I don't want you to face the same ordeal.

This is just my trip itinerary but I am putting together a well-detailed guide on all you need to know before visiting Ivory Coast. And the information includes;

- TRANSPORTATION: Cost break down by road, how to navigate your way from Nigeria.
- ACCOMODATIONS: Places to stay in Cote D'Ivoire..
- COST: How much it cost to explore Cote D'Ivoire.
- CONTACTS: Contacts of guides, transportation company, and road officers.
- GENERAL INFORMATIONS: Things you need for this trip, what to expect, currency exchange et al.
- PLACES TO VISIT: More detailed information on how to get there, cost and guides in each district.

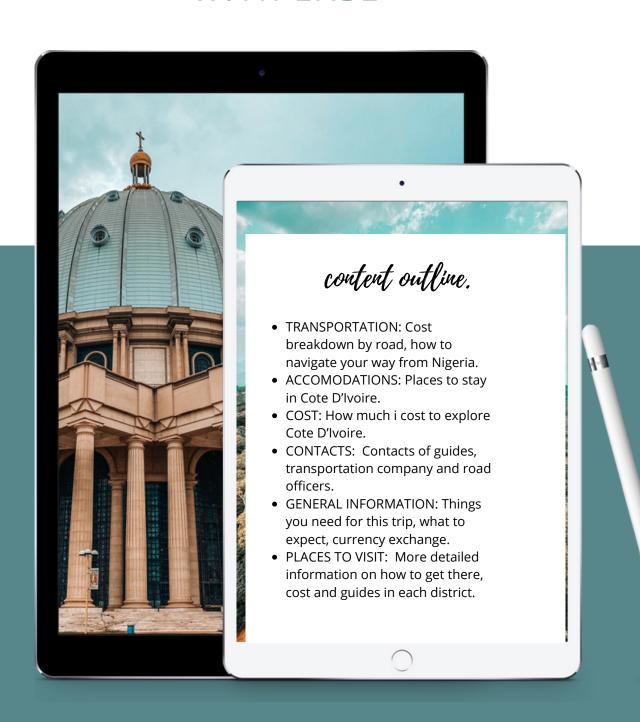
If you will beinterested in the E-Guide your can pre-order for just N3,500 \$7



PRE-CRITER TRAVEL GUIDE TO EXPLORING

WITH EASE

COTE D'IVOIRE



CLICK HERE TO
PRE-ORDER

T

H

E

I

T

I

N

E

R

A

R

Y



DAY ONE & TWO

Arrival at Abidjan, you want to rest it out for a day or two.

Jumping right into any activities will feel more like a work trip instead of a vacation .. so rest it out.





DAY 3

EXPLORE ABIDJAN PLATEAU



This is the commercial hub of Cote D'Ivoire, blessed with beautiful architecture, lagoon and business opportunities.

PLACES TO SEE:

All within a walking distance or a few miles apart:

- Le Cathedral ST Paul
- The Salam Mosiac: The mosque
- A walking tour of the plateau
- Experience boat ride from plateau to Trechvile.
- Le Musee de Civilization: To learn about their culture & their history.
- Chill at Bush Man Cafe later in the evening



DAY 4 & 5






EXPLORE GRAND BASSAM & ASSINIE

Visit Grand Bassam & Assinie Mafia Grandbassam & Assimie are popular know for the beaches. Assinie which stood out for it's lagoon & beach view is one of the most talked-about islands in the country.

- A walking tour of Grandbassam historical street...
- Relax at Grandbasam Beach
- Head to Assinie! Lodge at one of the Beach houses. Enjoy the serenity
- Take a boat cruise from the lagoon to the beach. Go Karting.



DAY 6

VISIT JACQUEVILLE & YAMOUSSOKRO

Road trip to Jacqueville & Yamousokkro.


- Visit Jacqueville beach & head out to Yamoussoukro
- Take a 2 hours trip to Yamoussoukro

Places To Visit In Yamoussoukro

- The basilica of our lady of peace: The biggest church in the world.
- The Felix Houph-boingy foundation
- The presidential hotels

Recommended place to sleep: @Lefiestory.






DAY 7

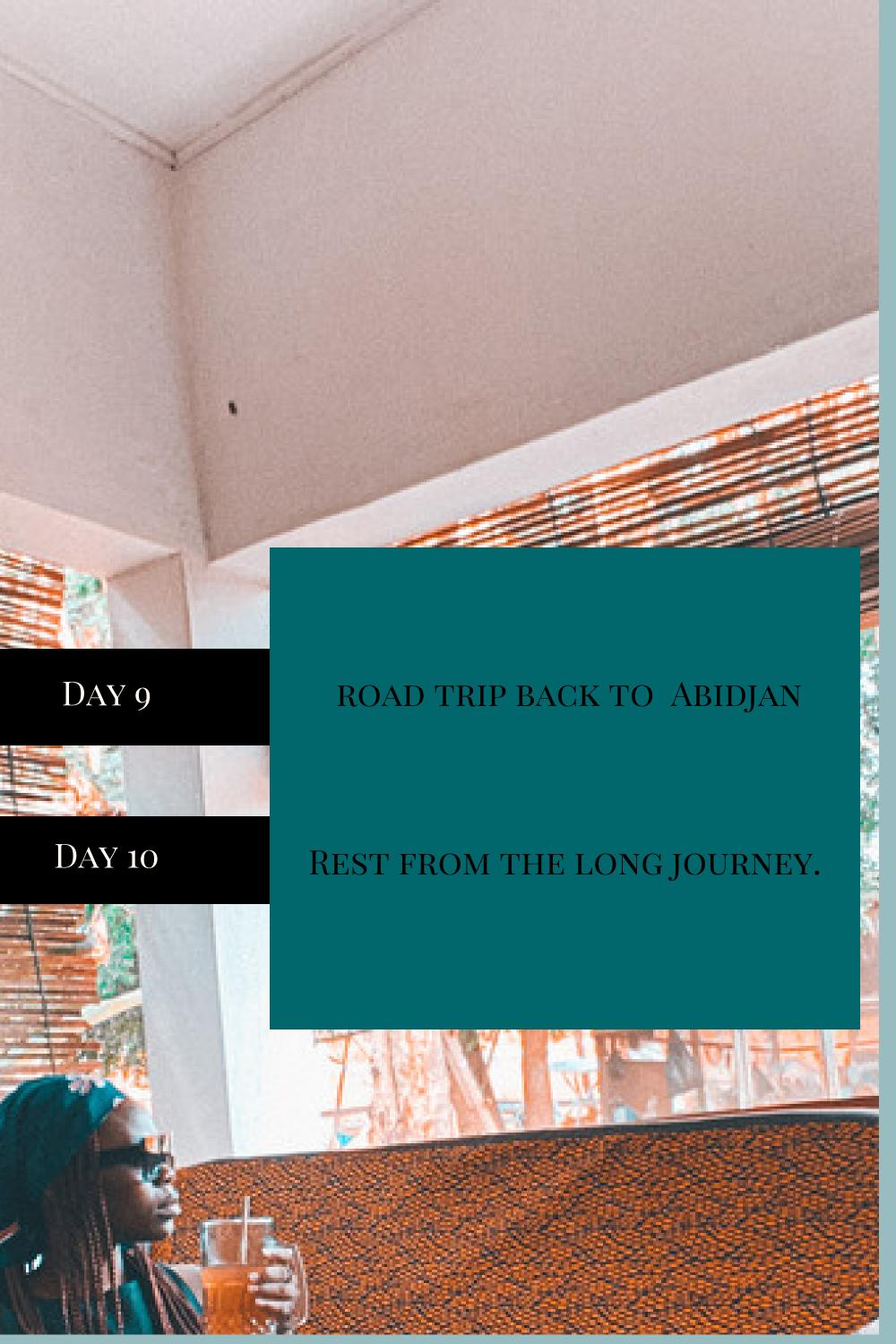
Take an 8 hours bus ride trip to Man (optional) Depending on the time of the year you're visiting there is quite a lot to see in Man. places to visit;

DAY 8

- Le cascade de man waterfall (best visit during rain season)
 - The monkey forest (totally worth it)
 - Hike the Mount Toukpi (totally worth the view)
 - Visit one of the local villages

EXPLORE MAN







DAY 11 & 12

- Go shopping at Trechville
- Enjoy night life (go clubbing)
- Take a street walk
- Visit a cocoa Farm
- Go swimming at Sofitel

This is the time to read it out. Just enjoy the city. Visit some of the nice pastries shops.

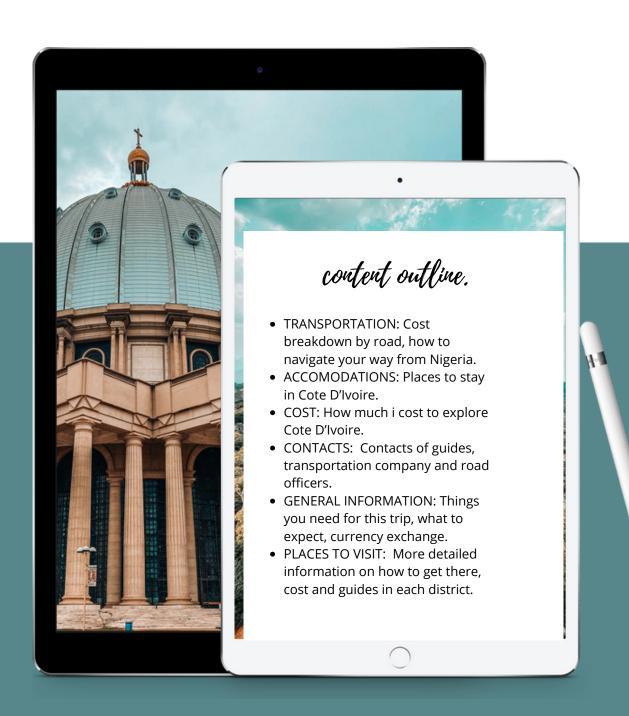
Breathe & Take it all in



PRE-CRITER RAVEL GUIDE T

TRAVEL GUIDE TO EXPLORING COTE D'IVOIRE

WITH EASE



CLICK HERE TO PRE-ORDER